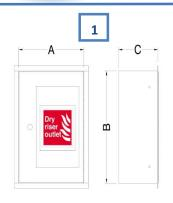
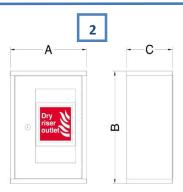
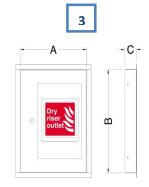


## **UK**dryrisersItd Dry Riser Outlet Cabinets













## Description

Description						
Details Material Specifications						
	Item	Material				
	Cabinet & Door	16 swg Zintec Steel				
Landing valves are normally housed	Colour	Red RAL 3002 or Stainless Steel Finish. Other RAL colours available on request				
in outlet cabinets, which are either	Architrave	30 mm wide all round				
recessed or surface mounted onto	Glass	6 mm Georgian wired				
the wall of a building.	Lock	Yale type slam lock				
-	Hinge	Stainless steel piano hinge				
	Conforms to	BS 5041 : Part 4				

## **Cabinet Dimensions**

Туре	Α	В	C	C Diameter Hole (for Valve Entry)	
	mm	mm	mm	mm	
1 - Recessed Outlet Cabinet	460	630	275	210	
2 - Surface Mounted Outlet Cabinet	460	630	275	210	
3 - Recessed Architrave & Door Outlet	460	630	100	-	

## **Minimum Aperture Size**

Туре	Α	В	С
	mm	mm	mm
1 - Recessed Outlet Cabinet	470	640	-
2 - Surface Mounted Outlet Cabinet	n/a	n/a	-
3 - Recessed Architrave & Door Outlet	470	640	-

**Stainless Steel or Bespoke Cabinets available**